

# LTBP240108-R | DATASHEET

# High Power strobed LED backlight, 240 x 108 mm illumination area, red





### **SPECIFICATIONS**

### **Lightning specifications**

0 01		
Modules		5x3
Illumination area width	(mm)	240
Illumination area height	(mm)	108
Number of LEDs		720
Light color, peak wavelength		red, 625 nm
Spectral FWHM	(nm)	20
Illuminance <sup>1</sup>	(klux)	n.a.
Irradiance <sup>1</sup>	(W/m <sup>2</sup> )	-
Diffuser		yes
Collimation film		no

### **Electrical specifications**

Power supply mode		Strobe only, constant current driving
Peak power consumption	(W)	252.0
Max pulse current <sup>2</sup>	(A)	12.6
Typical pulse voltage	(V)	20.0
Max pulse duration	(ms)	1
Max duty cycle	(%)	1.5
Max continuous current	(mA)	75
Estimated MTBF <sup>3</sup>	(hours)	> 50000
Connector		M8
Included cable		CBLT003

### **KEY ADVANTAGES**

### **Excellent uniformity**

### Test report with measured uniformity

# Ultra high-power light output and strobe mode operation

For inspection and measurement of fast moving objects and an extended LED lifetime

# Suitable for frequent cleaning

Thanks to the optical grade and scratch resistant protective cover

### Wide selection and modular design

Size options range from 48 x 36 to 288 x 216 mm available in red, white, green, blue and infrared

Compact design with reduced thickness (26 mm)

Special continuous alignment mode

**Optional integrated collimation film** 

**The LTBP series** offers high power LED backlights designed to provide exceptional illumination performances and excellent uniformity.

# **Mechanical specifications**

Length	(mm)	252.0
Width	(mm)	128.0
Height	(mm)	26.0
Mass	(g)	1111
Clamping system	8x	M6 threaded holes

# **Environment**

Operating temperature	(°C)	0-40
Storage temperature	(°C)	0-50
Operating relative humidity	(%)	20-85, non condensing
IP rating		IP40
Installation		Indoor use only

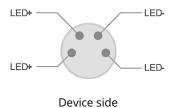
### Eye safety

Risk group (CEI EN 62471:2010)	Exempt	
<sup>1</sup> Minimum value, at max driving current,	on emitting surface.	Where

- Minimum value, at max driving current, on emitting surface. Where n.a. is reported data is available upon request.
- Models where two currents are listed (such as LTBP240180-R) feature two separate channels.
- <sup>3</sup> At 25°C



# **CONNECTOR PINOUT**



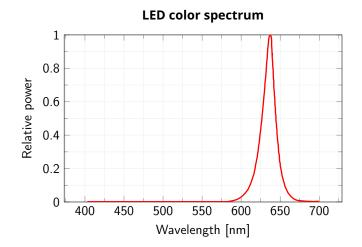
Function	Cable color
LED +	Brown
LED +	White
LED -	Blue
LED -	Black

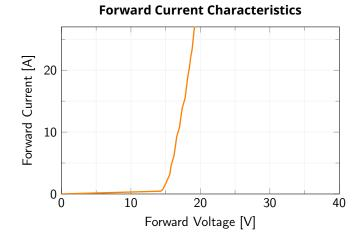
### **COMPATIBLE PRODUCTS**

Full list of compatible products available here.



A wide selection of innovative machine vision components.





# Emission angle $0.5 \\ 0.5 \\ 0.00 \\ -100 \\ -50 \\ 0 \\ 0 \\ 50 \\ 100 \\ \text{Angle } [^{\circ}]$